BOZEMAN HIGH SCHOOL

2021-2022 College Admissions Profile



Bozeman High School 205 N 11th Ave. Bozeman, MT 59715 Main: (406) 522-6200 https://bhs.bsd7.org/

CEEB: 270100

Dan Mills, Principal dan.mills@bsd7.org

Counselors:

Siobhan Flynn (A-F) siobhan.flynn@bsd7.org

Dacia Luedtke (G-H & BCA) dacia.luedtke@bsd7.org

Anne Sullivan (I-Q) annem.sullivan@bsd7.org

Lynn Sellegren (R-Z) lynn.sellegren@bsd7.org

BHS COLLEGE ATTENDANCE

4 Year College	67%
2 Year/Vocational	4%
Gap Year	14%
Military	3%
Workforce	3%

COMMUNITY/SCHOOL INFO

Bozeman High School is located in Bozeman, Montana and is part of Bozeman Public Schools. Bozeman has a population of approximately 53,000 residents (2020) and is one of the fastest growing areas in the state. The economy is based upon agriculture and tourism—with Yellowstone National Park and ski resorts nearby. Montana State University, with 16,766 students, also impacts the economy of this handsome western community.


BHS is four-year comprehensive public school on a two semester, seven period schedule. It is accredited by the Northwest Accreditation Association and the State of Montana. Each 90 day semester course meets daily for 50 minutes and counts for .5 credits. Students have the option to pursue a zero period each year for additional credits. There is a current enrollment of 1,243 students as of September 2021.

Faculty members are regularly recognized at the state, national, and international levels for excellence in their fields. BHS has 95 certified teachers, 4 counselors, and 4 administrators.

In collaboration with the Bozeman community, it is the mission of our school "to provide an outstanding education that inspires and ensures high achievement so every student can succeed and make a difference in a rapidly changing world community".



The Covid-19 pandemic forced BHS to go 100% remote during the second semester of the 19-20 school year. Because of this, many of our students received Pass/No Pass grades on



their transcripts. These grades did not affect the GPA of any student. In 20-21, BHS adopted varied instructional formats as a continued response to Covid-19. Students attended in person for 2 days and remotely for 3 during first semester. Second semester, students attended in person for four days and remotely for one.

General Grading Scale:

A 90-100%

B 80-89% I Incomplete

C 70-79%

D 60-69%

P Pass

W Withdraw

F 0-59%

Standards Based Grading Scale:

AP Advanced Proficient 95-100% **DP** Developing Plus 75-79%

P+ Proficient Plus 90-94%

PR Proficient 80-89%

DE Developing Emerging 70-74%

Ε Emerging 60-69%

I Insufficient 0-59%

GRADUATION REQUIREMENTS

GPA/CLASS RANK

The GPA and class rank for grades 9-12 are computed cumulatively at the end of each semester. Both weighted and unweighted GPAs are recorded on the transcript.

Unweighted Courses A = 4.0 B = 3.0 C = 2.0. D = 1.0 F = 0.0Weighted AP Courses A = 5.0 B = 4.0 C = 3.0 D = 2.0 F =0.0

BHS Diploma:

Language Arts4 credits Social Studies3 credits Math3 credits Science2 credits Fine Arts1 credit Career/Technical Education..1 credit Physical Education2 years Flex......1 credit Electives6 credits

FOR A TOTAL OF 23 CREDITS

BHS Honors Diploma:

Language Arts	4 credits
Social Studies	3 credits
Math	4 credits
Science	
(Must include Chemis	stry or Physics)
World Languages	2 credit
Fine Arts	1 credit
Career/Technical Ed	ucation1 credit
Physical Education	2 years
Flex	1 credit
Electives	4 credit
EOD A TOTAL OF	25 CDEDITS


BHS TESTING PROFILE

2021-2022

ADVANCED PLACEMENT (AP)

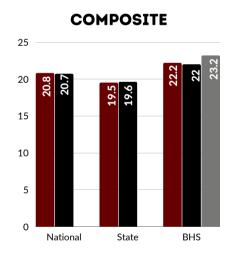
- English: Literature & Composition
- Math: Statistics, Calculus AB, Calculus BC
- · Science: Biology, Chemistry, Physics
- Social Studies: World History, US History, Psychology, Human Geography, Microeconomics, US Government & Politics
- Foreign Language: Spanish, French, German
- Fine Art: Art, Music Theory

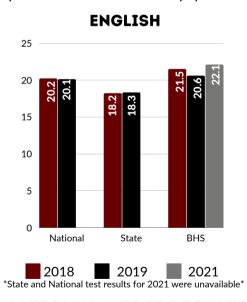
2021 AP TEST RESULTS

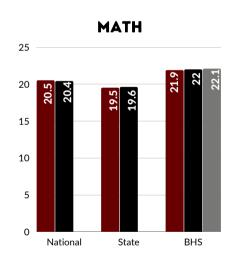


ACT

*Standardized testing has been impacted by the opening of a second comprehensive high school in Bozeman. 2018 and 2019 results reflect test scores prior to splitting students equally between two buildings. No test was given in 2020 due to Covid. 2021 scores represent our current student population.







NATIONAL MERIT RESULTS

2 FINALISTS

5 SEMI FINALISTS

2 COMMENDED